

Disclaimer

This presentation is being delivered to the recipient. The sole purpose of this presentation is to assist the recipient in understanding Wistron NeWeb Corporation (WNC). This presentation is not intended to form the basis of a decision to purchase securities or any other investment decision and does not constitute an offer, invitation or recommendation for the sale or purchase of securities. Neither the information contained in this presentation nor any further information made available in connection with the subject matter contained herein will form the basis of any contract.

This presentation does not purport to be comprehensive or to contain all the information that a prospective purchaser may need. The information contained herein is based on publicly available information and sources, which we believe to be reliable, but we do not represent it is accurate or complete. The recipient of this presentation must make its own investigation and assessment of the ideas and concepts presented herein. No representation, warranty or undertaking, express or implied, is or will be made or given and no responsibility or liability is or will be accepted by WNC or by any of its directors, officers, employees, agents or advisers, in relation to the accuracy or completeness of this presentation or any other written or oral information made available in connection with the ideas and concepts presented herein. Any responsibility or liability for any such information is expressly disclaimed.

This presentation is private and confidential and is being made available to the recipient on the express understanding that it will be kept confidential and that the recipient shall not copy, reproduce, distribute or pass to third parties this presentation in whole or in part at any time. This presentation is the property of WNC and the recipient agrees that it will, on request, promptly return this presentation and all other information supplied in connection with the ideas and concepts presented herein, without retaining any copies.

In furnishing this presentation, WNC undertakes no obligation to provide the recipient with access to any additional information, or to update, or to correct any inaccuracies which may become apparent in, this presentation or any other information made available in connection with the ideas and concepts presented herein.





Agenda

- **■** Financial Information
- Business Development Update
- Summary
- Q&A



Q1 2024 Income Statement QoQ (Consolidated)

(in NT\$ million)	Q1 20	24	Q4 20	23	QoQ	
	Amount	%	Amount	%	%	
Net Revenue	25,585	100.0	29,685	100.0	-13.8	
Realized Gross Profit	2,963	11.6	3,620	12.2	-18.1	
Operating Expense	2,210	8.7	2,316	7.8	- 4.6	
Operating Income	753	2.9	1,304	4.4	- 42.3	
Non-operating Income/(Loss)	188	8.0	(212)	-0.7		
PBT	941	3.7	1,092	3.7	-13.8	
PAT	750	2.9	869	2.9	-13.7	
Total shares (M)	485.25		484.58			
Outstanding shares (M)	474.92		447.55			
EPS (@NTD/share)	1.58		1.94			



Q1 2024 Income Statement YoY (Consolidated)

(in NT\$ million)	Q1 20	24	Q1 20	YoY	
	Amount	%	Amount	%_	%
Net Revenue	25,585	100.0	25,266	100.0	1.3
Realized Gross Profit	2,963	11.6	2,804	11.1	5.7
Operating Expense	2,210	8.7	1,978	7.8	11.7
Operating Income	753	2.9	826	3.3	-8.8
Non-operating Income/(Loss)	188	8.0	0.8 (107)		
PBT	941	3.7	719	2.8	30.9
PAT	750	2.9	575	2.3	30.4
Total shares (M)	485.25		410.56		
Outstanding shares (M)	474.92		403.12		
EPS (@NTD/share)	1.58		1.43		

5



2024/3/31 Balance Sheet (Consolidated)

(in NT\$ million)	2024/3/31		2023/1	2023/12/31		QoQ		2023/3/31		YoY	
<u> </u>	Amount	_ %_	Amount	<u>%</u>	Amount	<u>%</u>	Amount	<u>%</u> _	Amount	_ %_	
Cash & ST Investments	13,639	19	10,969	16	2,670	24	5,556	9	8,083	145	
A/R	21,192	30	22,985	33	(1,793)	-8	18,799	30	2,393	13	
Inventory	19,946	28	19,524	28	422	2	23,376	38	(3,430)	-15	
Other Current Assets	772	2	763	1	9	1	826	1	(54)	-7	
Total Current Assets	55,549	79	54,241	78	1,308	2	48,557	78	6,992	14	
LT Equity Investments	63	0	57	0	6	11	171	0	(108)	-63	
Property, Plant and Equipment	11,087	16	10,942	16	145	1	10,687	18	400	4	
Others Assets	3,672	5	3,973	6	(301)	-8	2,789	4	883	32	
Total Assets	70,371	100	69,213	100	1,158	2	62,204	100	8,167	13	
ST Borrowing	8,850	13	9,997	14	(1,147)	-11	11,741	19	(2,891)	-25	
A/P	15,857	22	14,821	21	1,036	7	15,919	25	(62)	0	
Other Current Liabilities	9,603	14	9,824	15	(221)	-2	7,285	12	2,318	32	
Other Liabilities	3,647	5	4,079	6	(432)	-11	5,508	9	(1,861)	-34	
Total Liabilities	37,957	54	38,721	56	(764)	-2	40,453	65	(2,496)	-6	
Shareholder's Equity	32,414	46	30,492	44	1,922	6	21,751	35	10,663	49	





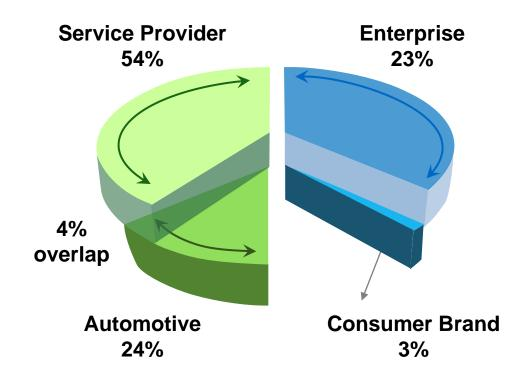
Agenda

- **■** Financial Information
- Business Development Update
- Summary
- Q&A

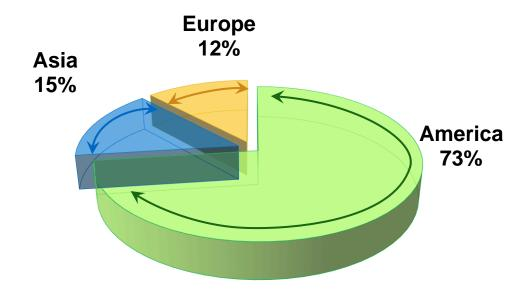


Revenue Structure

2024 Q1 **Revenue by Customer Segment**



2024 Q1 **Revenue by Region**





8

Business Strategy

Automotive

- Become supplier to EV Tier-1s
- Continue to develop key modules and sensor products for automotive applications to expand related markets



Automotive 4G/5G. **CPU Modules, TCU**



ADAS Camera & Radar



Enterprise

- Become major partner for enterprise customers
- Expand product portfolio from Wi-Fi and cellular to edge computing network architecture products



Enterprise AP Wi-Fi 7/6E/6



5G ORAN **Private Network**



Switch

Service Provider

- Boost profits with go-direct business model
- Expand product portfolio by providing software value-add in our end-to-end product offerings



LEO Satellite Broadband UE



Wi-Fi, 5G CPE. **xPON**



Smart Home IoT & **OTT STB**

Core Competencies

RF/antenna design System integration

Key Technologies

Al software, green product design, O-RAN, LEO, ADAS, 5G, LPWAN, xPON, DOCSIS, Wi-Fi 7, Mesh, SiP, RFID, sensors



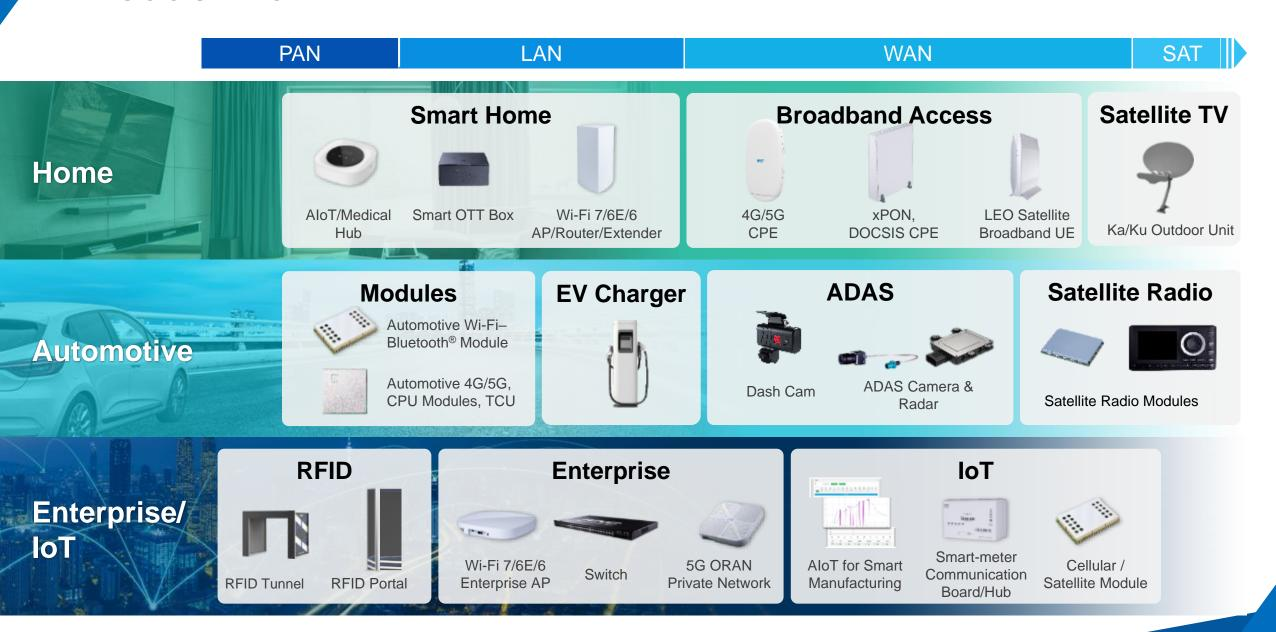








Product Matrix



Product Category



- Wireless Network (Wi-Fi 6/6E/7 Enterprise Access Point / Mesh Router / Repeater)
- Network Infrastructure (Switch / SD-WAN / 5G RU / Smart NIC / 5G ORAN / Small Cell)
- Broadband Connectivity (Cellular CPE / PON CPE/ LEO UT)
- Connected Device (OTT STB / Streaming TV Stick / Doorbell Camera / AloT Hub / EV Charger)





- Telematics and Infotainment (4G, 5G, CV2X Module/ Wi-Fi, Bluetooth Module / CPU Module / TCU / RSU)
- Satellite Radio / Digital Radio
- ADAS Solutions (Radar Sensor / Automotive Camera Module / Dash Camera)
- Module and Antenna Solutions (Automotive / AloT / Mobile / Broadband / Laptop)











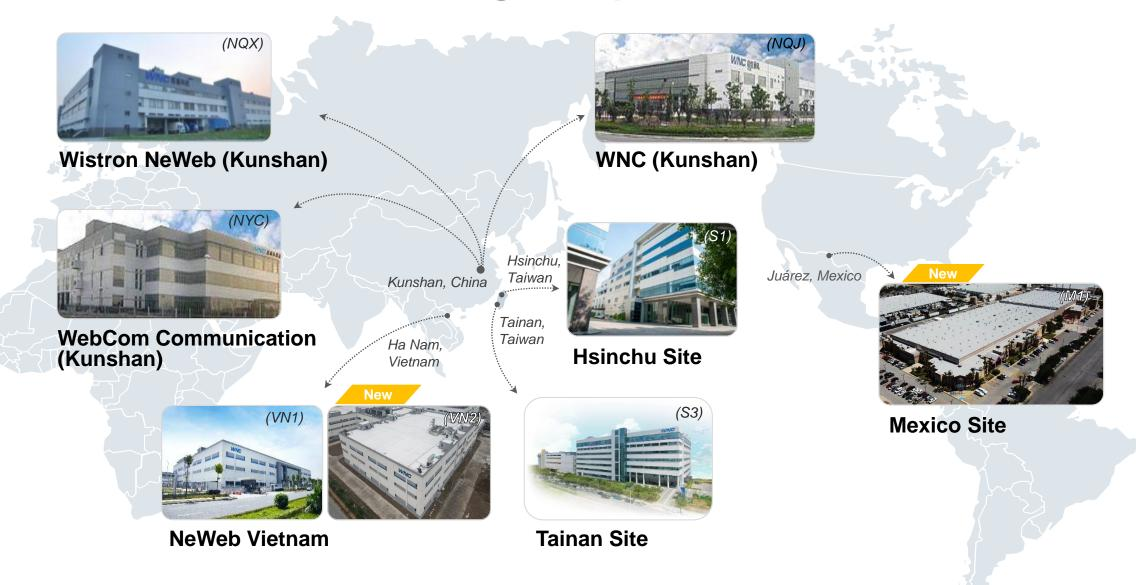




- Broadband Access (4G,5G CPE / Repeater / Small Cell / PON Gateway / Optical Transceiver)
- Smart Home (Mesh Router / Home Gateway / Smart Display / IP Camera)
- Connected TV (4K, OTT STB / Outdoor Units / LNBF)
- IoT (Matter Hub / Vehicle Tracker / Asset Tracker / IoT Module)
- Smart Energy (Smart Meter Communication Board)



WNC Global Manufacturing Campus Overview





Manufacturing Excellence

Vietnam Ha Nam Site

Taiwan Hsinchu Site Tainan Site

China Kunshan Site×3 Mexico Juárez Site

Manufacturing excellence characterized by localization, flexibility, efficiency, and sustainability

Smart Production Management



End-to-end Digital Supply Chain

Advanced Planning & Scheduling System

Al protection system

SFCS real-time monitoring and adjustment

In-house networking technology integration

Smart Logistics



Automation Material Handling System (AGV & AMR)

Automated warehousing systems

Auto posting & tracking with RFID

Smart Manufacturing



Digital Twin

Sustainable **Development**



Quality Assurance

ISO 21434, IATF 16949 ISO 13485 ESG

Green Manufacturing

Energy management platform Al-assisted SCADA Green building



Patents & Achievements

Patents

2,379 patents / **467** applications (As of Apr 30, 2024)

R&D Achievements

- CES Innovation Awards 2022
- Hsinchu Science Park Innovative Product Award 2021, 2018
- Hsinchu Science Park R&D Accomplishment Award 2023, 2020, 2018
- IT World Awards 2019, 2018



Recognition



EcoVadis

Gold Sustainability Rating Top 4%



2023 CDP **Climate Change**

B (Management)



2023 CDP **Water Security**

B (Management)



Asiamoney

Asia's Outstanding Companies Poll 2023: Most Outstanding Company in Taiwan



FinanceAsia

2024 Gold Medal for Best Managed Company in Taiwan

15



Institutional Investor

2023 Asia Executive Team Poll: **Honored Company**



2023 Taiwan Corporate **Sustainability Awards**

Corporate Sustainability Report Platinum Medal Social Inclusion Leadership



Ministry of Labor Taiwan

2022 Work-Life Balance Awards. **Employee Care Award**



Southern Taiwan Science Park

2022 Outstanding Enterprises in Saving Energy



Hsinchu Science Park

2023 Workplace Equity Award -**Outstanding Enterprise**







Restricted Confidential



ESG Evaluation Results

Wistron NeWeb Corporation

Communications Equipment Industry

Top 1%

S&P Global Corporate Sustainability Assessment (CSA) Score 2023

S&P Global CSA Score 2023: 67/100 Score date: February 7, 2024 The S&P Global Corporate Sustainability Assessment (CSA) Score is the S&P Global ESG Score without the inclusion of any modelling approaches.

Position and scores are industry specific and reflect exclusion screening criteria. Learn more at https://www.spglobal.com/esg/csa/yearbook/methodology/

S&P Global



WNC Places in Top 1% in **S&P Global's Sustainability** Yearbook 2024

Our CSA score placed us in the coveted Top 1% category, and was the highest score among the 63 companies assessed in the communications equipment industry.



Sustainable Development Policy

Vision

Become a trustworthy communications solutions partner creating positive connections and interactions between the environment and mankind.



Strategy

Incorporate environmental protection, social responsibility and corporate governance into company operations and business strategies while continuing to strive for sustainable competitiveness.







- Adopt green product design concepts
- ✓ Implement renewable energy strategies
- ✓ Participate in carbon reduction initiatives
- ✓ Promote low carbon transitions

17

- ✓ Care for the land and smallholder farmers
- ✓ Support education of disadvantaged children/youths
- ✓ Create a safe workplace

- ✓ Build a sound corporate governance system
- Improve operational performance
- ✓ Create a sustainable value chain





Agenda

- **■** Financial Information
- Business Development Update
- Summary
- Q&A



Summary





Wistron NeWeb Corp.

